


Issuance of a Clearance Certificate

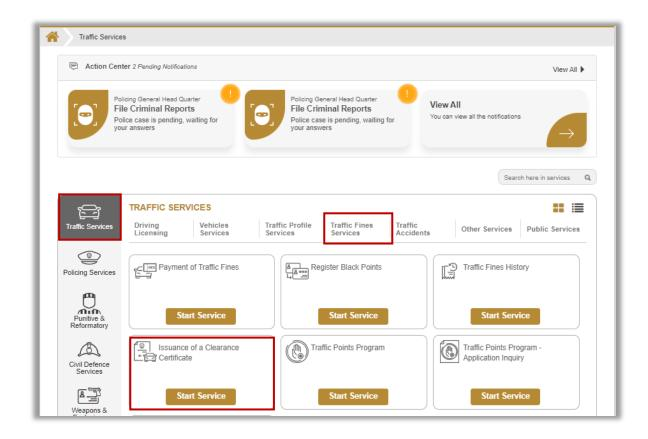
Moi Services Website

User Manual



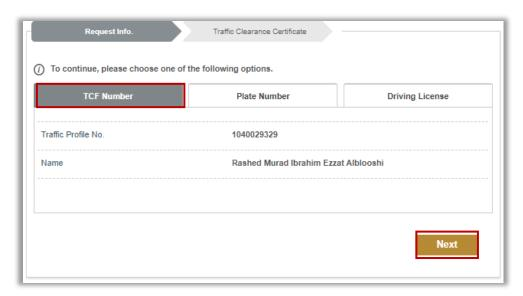
1. Access to the Service:

Select Issuance of a Clearance Certificate from Traffic Fines services category that fall under the list of Traffic service.

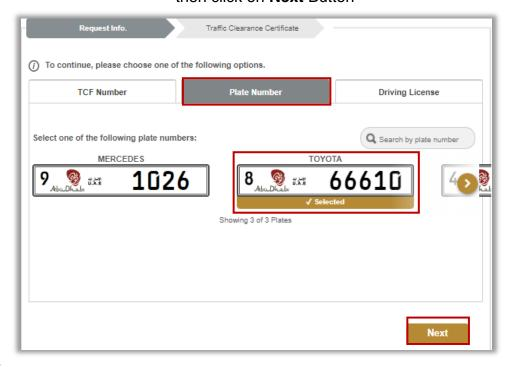


2. Service Steps:

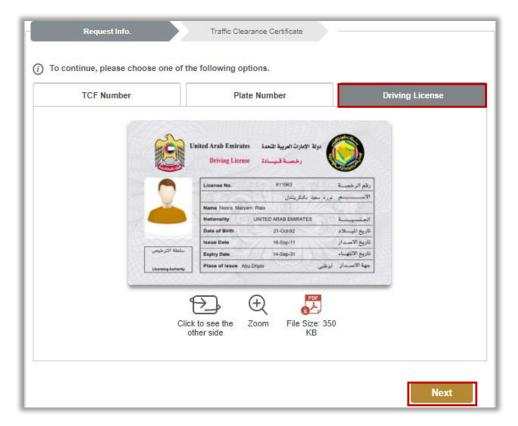
- 1. Choose one of the following options to proceed with your request: TCF Number Plate number, Driving License
- 1.1. If you choose traffic profile number, your name and your **TCF number** will be displayed click on **Next** button to proceed



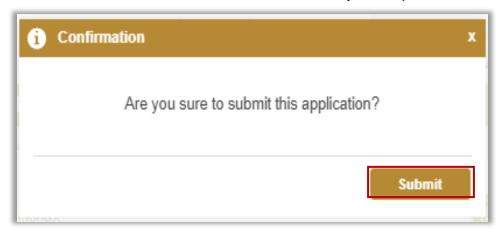
1.2. If you select **plate number** option, you will have to determine the plate number for the vehicle that you want to issue the certificate for, then click on **Next** Button



1.3. If you choose **driving license**, your driving license will be displayed, click on **Next** button to proceed.

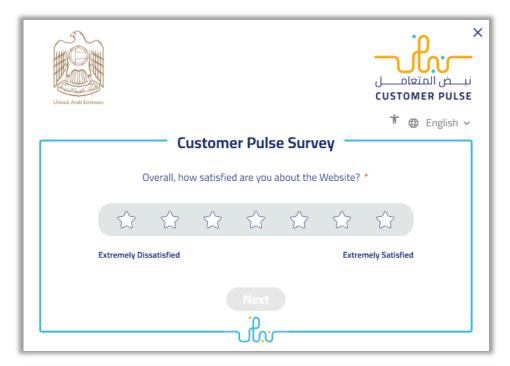


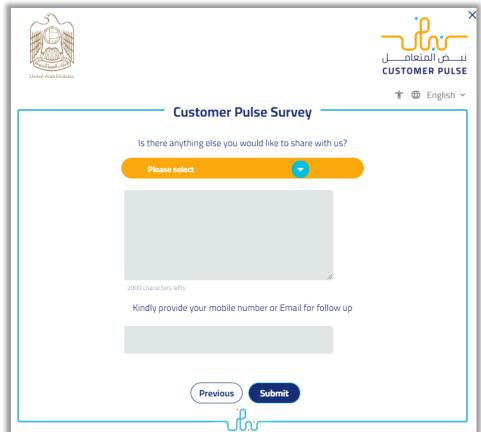
2. Click on **submit** button to confirm your request.





3. You can evaluate your experience in obtaining the service through the **customer pulse survey** screens shown below.







4. The certificate will be displayed successfully; you can download or print it from the ions as shown below.

